
Free Application for Federal Student Aid (FAFSA) Free Money for College



Presented by: Tricia Poplicean | College Access Counselor

Presentation Highlights

- What is the Free Application for Federal Student Aid (FAFSA)
- FAFSA updates
- Prepare for the FAFSA
- Tips on completing the FAFSA
- What happens next
- CSS Profile

What is the FAFSA?

- The application used for federal student aid programs offered by the U.S. Department of Education (ED)
- Determines the eligibility for state, school and private aid
- Federal, state, school and private aid covers many expenses tuition and fees, room and board, books and supplies, transportation, computer and dependent care
- Determines the amount you or your family will be expected to contribute to college Expected Family Contribution (EFC)
- All federal grant and loan awards are determined by the FAFSA

What is the FAFSA?

- Managed by the Office of Federal Student Aid, part of the Department of Higher Education
- ED awards more than \$150 billion a year in federal aid
- Completing the FAFSA is **FREE**
- Many families with children in college do not file a FAFSA
 - Anyone who fills out the FAFSA will at least qualify for a federally insured, low-cost loan —and perhaps other valuable aid such as Pell grants.

Types of Available Aid

Grants are typically awarded on the basis of need and generally do not have to be repaid.

- Federal Pell Grant
- Federal Supplemental Educational Opportunity Grants (FSEOG)
- Teacher Education Assistance for College and Higher Education (TEACH) Grants
- Iraq and Afghanistan Service

Types of Aid Available

- Federal Work-Study Program
- The William D. Ford Federal Direct Loan Program
- State government aid
- Aid from the college
- Scholarships

• Who completes the FAFSA – Families who have a senior in high school will complete their first FAFSA in October of senior year and will renew the FAFSA each year they attend college, all the way through graduate school.

• Deadlines: Federal, State, School (2019-2020)

- Online <u>https://studentaid.ed.gov/sa/fafsa#deadlines</u>
- Federal June 30, 2020
- State varies with each state
- School check with school (ask is it the date the school receives your FAFSA or when your FAFSA was processed)
- FAFSA Corrections September 30, 2019

Filing Options:

- FAFSA on the web https://studentaid.ed.gov/sa/fafsa
- myStudentAid mobile app App store or Google Play
- PDF FAFSA https://studentaid.ed.gov/sa//2019-20-fafsa.pdf
- Paper FAFSA 1-800-4-FED-Ald
- Hearing impaired TTY line 800-730-8913

Create a FSA ID

- www.fafsa.ed.gov/sa/fsaid
- Student and parent(s) must have one
- Used as electronic signature
- Used to access National Student Loan Data System (NSLDS)

Federal Student Aid

PROUD SPONSOR of the AMERICAN MIND®

Q Search FAFSA® Help

Prepare for College V Types of Ald	✓ Who Gets Aid	✓ FAFSA®: Apply for Aid ∧	How to Repay Your Loans 🔍
Home » FAFSA [®] : Apply for Aid		Estimate Your Aid	
	The FSA ID	Filling Out the FAFSA® Form	
	Dependency Status	<next steps<="" th=""><th></th></next>	
Use the Free Application for Fe	Reporting Parent Information	Free Application for Federal Student Aid	rad school.
NEW TO THE FAFS	Listing Colleges on the FAFSA® Form	(FAFSA®) Form	
Completing the FAFSA out no	FAFSA® Help	Ready to apply now? FAFSA FORM >	

redit Union Student Choice © 2016

- Your Social Security number (it's important that you enter it correctly on the FAFSA form!)
- Your parents' Social Security numbers if you are a dependent student
- Your driver's license number if you have one
- Your Alien Registration number if you are not a U.S. citizen
- 2017 Federal tax information or tax returns including IRS W-2 information, for you (and your spouse, if you are married), and for your parents if you are a dependent student:
 - IRS 1040, 1040A, 1040EZ
 - Foreign tax return
 - Tax return for Puerto Rico, Guam, American Samoa, the U.S. Virgin Islands, the Marshall Islands, the Federated States of Micronesia, or Palau
- Records of your untaxed income, such as child support received, interest income, and veterans noneducation benefits, for you, and for your parents if you are a dependent student
- Information on cash; savings and checking account balances; investments, including stocks and bonds and real
 estate (but not including the home in which you live); and business and farm assets for you, and for your parents if
 you are a dependent student
- Keep these records! You may need them again.



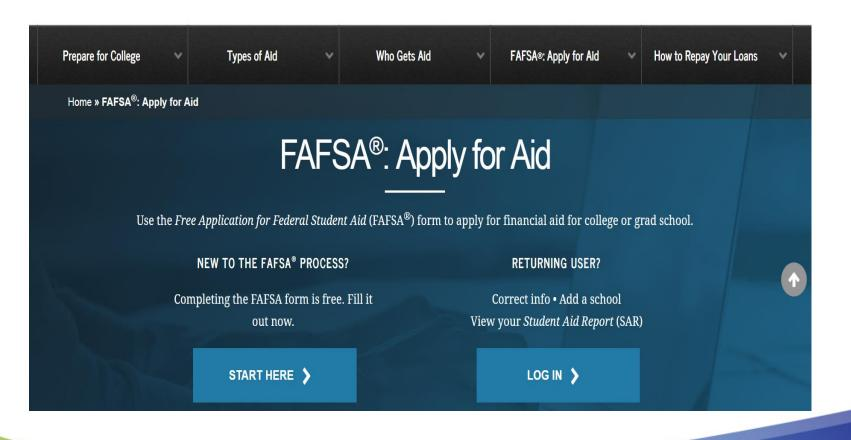
Help resources

- On-line help offered for each question
- Paper pages 1, 2, 9 and 10
- 1-800-4-FED-AID (1-800-433-3243)
 - TTY 1-800-730-8913
- Tax questions –consult a tax advisor
- College Access Counselor –scheduler and email
 - http://www.studentchoice.org/college-access-counselor/

2019-2020 FAFSA Updates

- The fafsa.gov website has been redesigned so that the site pages will fit the screen size and shape of any device, including desktop or laptop computers and mobile devices such as smartphones or tablets.
- The online FAFSA form will provide faster feedback. Students will receive error notifications as they complete the form's fields.
- Income for an automatic-zero Expected Family Contribution (EFC) will be increased from \$25,000 to \$26,000.
- State deadlines.

https://studentaid.ed.gov/sa/fafsa



Login

Only students may use their FSA ID to log in.

Parents and others can start a FAFSA for a student by entering the student's identifiers.

On the "Login" page: Select **I am the student** to log in with the student's FSA username and password.

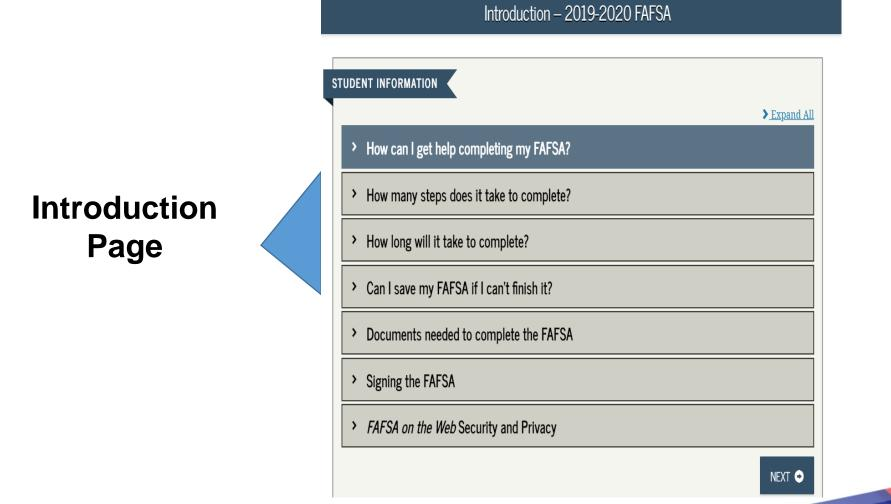
Or

Select I am a parent, preparer, or student from a Freely Associated State to

log in with the student's name, Social Security Number and date of birth.

	LC	ogin	
Log in to the FAFSA Only students may use their FSA entering the student's identifiers the student started using the Sav	. Parents and others can al	so work on a FAFSA form	- App. LAp. 12/ 31/ 202
			rent, preparer, or student from a

www.studentchoice.org



Step 1: Student Demographics

🖲 Exit	💼 Clear Al	l Data 🛓	View FAFSA Summar	у 🗸 🗸	Save	Help
		Personal Ir	nformation fo	r Student		
Student Demographics	School Selection	Dependency Status	Parent Demographics	Financial Information	Sign & Submit	Confirmation
TUDENT INFOR	e the FAFSA belo	ngs to the studen	ıt, "you" and "you	r" always (unle	ess otherwise not	ed) refer to
Your first name						?
Your middle init	ial					?

Credit Union Student Choice © 2016

You will receive a green check mark when each step is completed. The information was auto saved to your FAFSA.

C Exit	💼 Clear All Data	Ł View FAFSA Summa	ry	Save	Help
		Search for High So	hool		
Student Demographics	School Selection Dependence	y Status Parent Demographics	Financial Information	Sign & Submit	Confirmation
STUDENT INFORM	ATION				
Application	on was successfully sav	ed.			
Because ti the studer	0	e student, "you" and "yo	ır" always (unl	ess otherwise not	ted) refer to

Step 2: School Selection

Enter the name, city, and state of your high schoo	ol, then click Search .
What is the name of your high school?	
In what city is your high school located?	
In what state is your high school located?	
Select	
	SEARCH Q PREVIOUS NEXT •

Step 2: School Selection

Here's where you'll search for the colleges to which you'd like to ser can add up to 10 colleges at a time to your FAFSA. If you're applying these instructions.	
Make sure you add ALL colleges you're interested in, even if you accepted yet.	u haven't applied or been
Complete the fields below to search for a college to add to your FAFS	SA.
Do you know the college's <u>Federal School Code</u> ? Yes O No	0
State	0
Select	•
City (optional)	2
School Name (optional)	?
SEARCH TIPS (1)	• PREVIOUS SEARCH Q

□ Were you born before January 1, 1996?

□ As of today, are you married? (This is a "Yes" If you are separated but not divorced.)

- □ At the beginning of the 2019-2020 school year, will you be working on a master's degree or doctorate program?
- □ Do you now have, or will you have children who will receive more than half of their support for you, between July 1, 2019 and June 30 2020?
- Do you have dependents (other than your children or spouse) who live with you and who receive more than half of their support from you, now and through June 30, 2020?
- □ Are you currently serving on active duty in the U.S. Armed Forces for purposes other than training?
- □ Are you a veteran of the U.S. Armed Forces?
- □ At any time since you turned age 13, were both your parent deceased, were you in foster care, or were you a dependent or ward of the court?
- □ As determined by a court in your state of legal residence, are you or were you an emancipated minor?
- □ Does someone other than your parent or stepparent have legal guardianship of you, as determined by a court in your state of legal residence?
- At any time on or after July 1, 2018, did you receive a determination from an entity below that you were an unaccompanied youth who was homeless, or were selfsupporting and at risk of being homeless?

Step 3: Dependency Status

www.studentchoice.org

Step 3: Dependency Status

- FAFSA dependent not the same as Tax dependent
- Dependency overrides contact financial aid office
 - Death of a parent
 - Incarceration of a parent
 - Parental drug use

Credit Union Student Choice © 2016

- Parent whereabouts unknown
- Student abandonment by parents

provide paren			Financial Information	Sign & Submit	
nvers to the dep			onsidered a dep		
u may be able t on about my p information ab	FAFSA. ince and are unable to submit your FAF arent(s)" and click to bout my parent(s)	le to provide pare SA without parent Next to get additio	ental information al information. S	elect "I am unable t	rd.
				O PREVIOUS	NEXT O
legtember 14, 2018				Do	erriced <u>Adobe Rea</u>
	i may be able in about my p information al provide infor	2 may be able to submit your FAF: on about my parent(s)" and click 1 information about my parent(s) provide information about my p	a may be able to submit your FAFSA without parent on about my parent(s)" and click Next to get addition information about my parent(s) provide information about my parent(s) genter 16, 2018	i may be able to submit your FAFSA without parental information. S in about my parent(s) ^o and click Next to get additional information. information about my parent(s) provide information about my parent(s)	provide information about my parent(s) PREVIOUS provide 14, 2018 Do

Step 4: Parent Demographics

Which parent completes the FAFSA?

- Parents are married both
- Divorced parents the parent the student lived with most in the last 12 months and the parents spouse if remarried

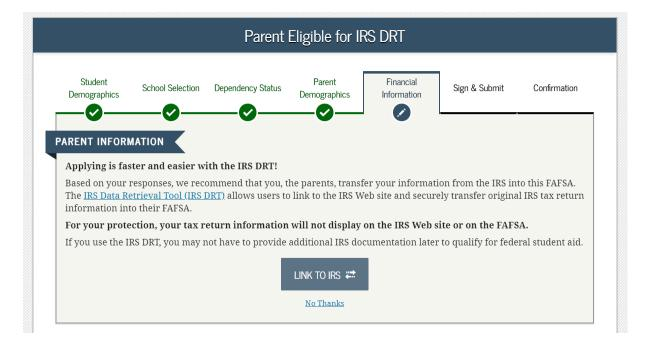
Student Demographics	School Selection	Dependency Status	Parent Demographics	Financial Information	Sign & Submit	Confirmation
RENT INFORM	MATION					
📀 Applic	ation was succes	sfully saved.				
Boonu	the FAFSA bel	ango to the stude	nt "rou" and "ro	un" alteratio (un)	occ othomics not	ad) vofav to
the stu	ident.	ongs to the studer atus of your <u>paren</u>		ur" always (unl	ess otherwise not	ed) refer to
the stu	ident.	-		ur" always (unl	ess otherwise not	
the stu As of today, wh	ident. at is the marital st	-		ur" always (unl	ess otherwise not	
the stu As of today, wh Select Select Never Marr	dent. at is the marital st ied and both legal pa	-	<u>ts</u> ?	ur" always (unl	ess otherwise not	

- L M - L - I O

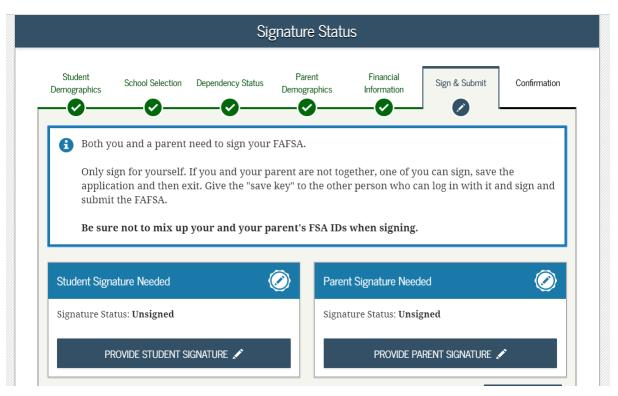
Step 5: Financial Information

				P	aren	t Tax F	iling S	tatus	;				
Stude Demogra	aphics	School Sele	ction	Dependency	Status	Pare Demogr		Infor	nancial rmation		Sign & Submit	Confirm	ation
6	Applica Attent	ation was s i on! You m		-		nformati	on from	ı your j	parents'	2017	7 tax returr	ı on the	
	7, have y	ng pages. 70ur parents	s compl	leted their I	RS inco	ome tax r	eturn or	anothe	er tax retu	ırn?			•
											PREVIOUS	NEXT	•

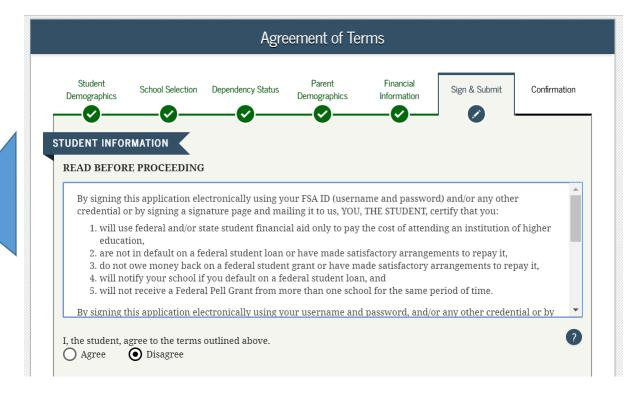
Step 5: Financial Information



Step 6: Sign and Submit

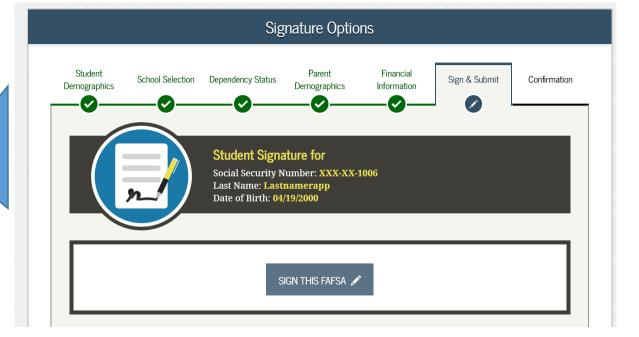


Step 6: Sign and Submit



26

Step 6: Sign and Submit

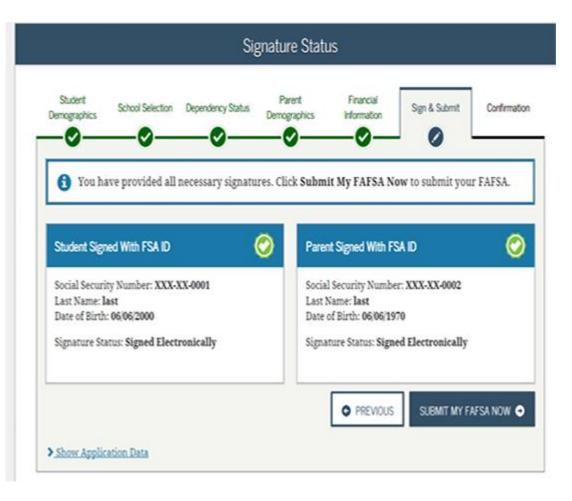


Step 6: Sign and Submit

n	Parent Signature for Social Security Number: XXX-XX-1111 Last Name: Roberts Date of Birth: 01/10/1963	
What is your (the pare Do not enter the FSA ID if y		
FSA ID Username or Verifi	ed E-mail Address	0
 Forgot Username Create	an FSA ID	
FSA ID Password		2
Forgot Password		
	SIGN THIS FAFSA 🖍	

www.studentchoice.org

Step 6: Sign and Submit



Step 7: Confirmation

2019-2020 Confirmation Page

Congratulations, first!

Your FAFSA was successfully submitted to Federal Student Aid.

Confirmation Number: F 19300001409 08/17/2018 14:10:5

Data Release Number (DRN): 1672

What Happens Next

- · You will receive an e-mail version of this page.
- . In 3-5 business days, you will receive an e-mail notifying you that your FAFSA was processed.
- Your FAFSA information will be made available to your school(s), and they will use it to determine the aid you may be eligible to receive.
- Your school(s) will contact you if they need more information or when they are ready to discuss your financial aid award.
- · If you have questions about your financial aid package, contact your school(s).

An abbreviated version of your confirmation page has been sent to you at the e-mail address: Student@fsa.gov



Does your brother or sister need to complete a FAFSA?

If so, you can transfer your parents' information into a new FAFSA for your brother or sister to save time. Your parents will have to provide a signature again, but that's all. ⊖



- FAFSA online –processed within 3 –5 business days
- FAFSA paper processed within 10 business days
- Student Aid Report(SAR)
 - Summary of FAFSA information –review for accuracy
 - Expected Family Contribution (EFC)
 - Data Release Number (DRN)
 - FAFSA Verification
 - Make corrections if necessary



- Institutional Student Information Record
 - (ISIR)Schools will received this which is a summary of your FAFSA
- Financial aid award package/letter
 - Not all colleges listed on FAFSA will send an award package/letter (check with FAO)
 - Receive mid-march
 - Compare packages/letters
 - May 1st-decision

College Scholarship Service (CSS) Profile

What is the CSS Profile?

- The CSS Profile is an online application for student financial aid and is used by nearly 400 colleges, universities and professional schools. Institutions get a closer look of finances for families and students.
- Available October 1st each year
- CSS Profile schools: <u>https://profile.collegeboard.org/profile/ppi/participatingInstitutions.aspx</u>

Why apply?

- Some colleges require the application
- Provides access to a large source of funding that may not be available through FAFSA

Fees?

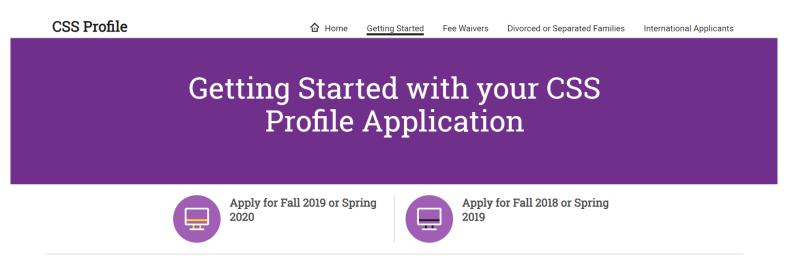
- The fee for the initial application and one college program report is \$25
- Additional reports are \$16
- Fee waivers are available for low-income students

What information is required?

- Family income from two years prior to attending college
- Family income from year prior to attending college
- Family income from anticipated year to come



https://cssprofile.collegeboard.org/



Need more information before getting started with your CSS Profile application? We are here to help.

www.studentchoice.org

Helpful Tips and Resources

34 Credit Union Student Choice © 2016 Tips and helpful resources

- On-line application hover help available within each questions
- Customer support staff chat live, email or phone
 US and Canada 844-202-0524
- CSS Profile online website guides and tutorials

Thank You for Attending

Tricia Poplicean College Access Counselor | Student Choice

Please contact us with any additional questions: scholarhelp@studentchoice.org

http://www.studentchoice.org/college-access-counselor



iGrad – modern financial wellness for students and parents

www.studentchoice.org/igrad

edit Union Student Choice © 2016